

Cambridge International Examinations Cambridge International General Certificate of Secondary Education

	CANDIDATE NAME			
	CENTRE NUMBER		CANDIDATE NUMBER	
*				
	BIOLOGY			0610/06
V	Paper 6 Alterna	ative to Practical	For E	xamination from 2016
4	SPECIMEN PA	PER		
л — — — — — — — — — — — — — — — — — — —				1 hour
×	Candidates and	swer on the Question Paper.		
	Canuluales and	swei on the question rapel.		
0 *	No Additional M	laterials are required.		

READ THESE INSTRUCTIONS FIRST

Write your Centre number, candidate number and name on all the work you hand in.Write in dark blue or black pen.You may use an HB pencil for any diagrams, graphs or rough working.Do not use staples, paper clips, glue or correction fluid.DO **NOT** WRITE IN ANY BARCODES.

Answer **all** questions. Electronic calculators may be used. You may lose marks if you do not show your working or if you do not use appropriate units.

At the end of the examination, fasten all your work securely together. The number of marks is given in brackets [] at the end of each question or part question.

The syllabus is accredited for use in England, Wales and Northern Ireland as a Cambridge International Level 1/Level 2 Certificate.

This document consists of 9 printed pages and 1 blank page.



1 Some students investigated the activity of catalase.

Catalase is an enzyme found in plant and animal tissues. It catalyses the breakdown of hydrogen peroxide into water and oxygen. The activity of this enzyme can be measured by collecting the oxygen produced.

 $2H_2O_2 \rightarrow 2H_2O + O_2$ hydrogen peroxide water oxygen

The students used the apparatus shown in Fig.1.1 to compare the activity of catalase using pieces of sweet potato of different sizes.

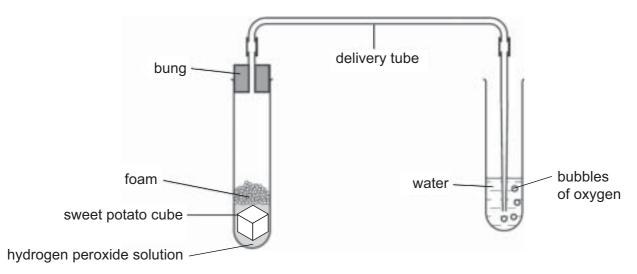


Fig. 1.1

Three cubes of $10 \text{ mm} \times 10 \text{ mm} \times 10 \text{ mm}$ of sweet potato were used.

Cube 1 was placed into the test-tube and 5cm³ of hydrogen peroxide was added.

The bung was quickly replaced into the top of the test-tube.

The students carefully counted the number of bubbles of oxygen delivered into the water in one minute and then measured the final height of foam in the test-tube.

For **cube 1**, they counted 12 bubbles in one minute. The height of foam is shown in Fig. 1.2. They then discarded the contents of the test-tube and rinsed it with clean water.

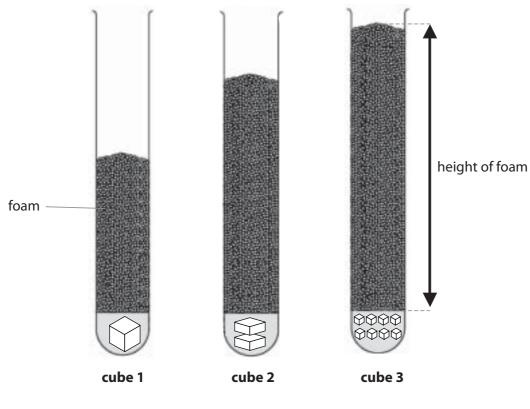
Cube 2 was cut into two pieces of approximately the same size.

Both of these pieces were placed into the test-tube and 5 cm³ of hydrogen peroxide was added as before.

For **cube 2**, they counted 23 bubbles in one minute. The height of foam is shown in Fig. 1.2. They then discarded the contents of the test-tube and rinsed it with clean water.

Cube 3 was cut into eight small pieces which were all placed into the test-tube and 5 cm³ of hydrogen peroxide was added as before.

For **cube 3**, they counted 38 bubbles in one minute. The height of foam is shown in Fig. 1.2.



3

drawn to scale



(a) In the space below, prepare a table for the results from this investigation.Use a ruler to measure the height of foam in Fig. 1.2 for each cube.Record the height of foam for each cube in your table.

4


(d) (i) The students were given a hypothesis that said

"the activity of catalase increases with increasing temperature".

Describe a similar investigation to the one carried out in (a) to test this hypothesis.

(ii) Outline **one** safety precaution that you would need to take when performing this experiment.

[1] [Total: 19]





(a) (i) Make a large, labelled drawing of the leaf in Fig. 2.1.

Fig. 2.1 shows the lower surface of a leaf from a dicotyledonous plant, on a 1 cm^2 grid.

2

- (ii) Calculate the surface area of the leaf in Fig. 2.1.
 [1]
 (iii) Describe the method you used to determine the surface area of the leaf.
 [2]
- (b) Fig. 2.2 shows the upper and lower surfaces of the same leaf of another dicotyledonous plant.



upper surface lower surface



Describe **two** ways, visible in Fig. 2.2, in which the upper surface of the leaf is different from the lower surface.

1	
2	
	101

(c) A student investigated the effect of different wind speeds on the rate of transpiration of some leaves.

The student took five leaves from a tree and weighed each of them on a balance.

8

Each of the leaves was then hung from a different piece of wire.

Fans were used to blow air at different speeds over each leaf.

After 12 hours, the student weighed each leaf again. The results are shown in Table 2.1.

wind speed / m per s	mass of leaf at the start / g	mass of leaf at the end / g	loss in mass / g
0	5.7	3.8	
1	5.3	3.3	
3	5.9	3.7	
6	5.1	2.6	
8	5.3	2.6	

Table 2.1

(i) Calculate the loss in mass for each leaf. Complete Table 2.1.

(ii) Construct a graph to show the loss in mass against wind speed.

	11					T	777		17	- T	Π.	111		· · · ·					111	1	1	111			T T	111			111		111				: :	11	- ÷		11		1.1	1.	Υ.
1.1					17	T	1		17	17	1	111	11	· · · ·			11	111	111	1		111	11		- T		111		11	1	111	111	11		11	(T T	11	111	(* T		111	7	T
t-t			· • • •		<u>†</u> -	÷	i	ii		÷-	÷	tri	†	·-•••	÷	r i	÷÷		trit	÷	- 1	tri	÷-	·	h t		tt	<u>†</u> -	ŤŤ	<u>-</u>	trt		÷τ	· · · · ·	111	ii-	· · · · ·	111	(†-	·-•••	- <u>-</u>	÷	÷
tt			· • • • •			÷	÷	i	+		· ÷ ·	÷	+·	··•†·	÷		÷÷		łł	·		÷	÷	·	ŀ-+		++	<u>-</u>	÷÷		††		÷÷	· · † · ·	÷	f	·	÷	(+-	·-+		÷	÷
÷			·			÷-	į				·	÷		· • • •	-÷			-i	÷}			ii		·	}-÷-		ii	÷-	÷-÷		÷;		÷-÷		÷1	į		44	(i -	· • • • •	- 	÷	÷
11			.ii			÷.,	J	11				11			.t				1			11			L.J.		11		يلى بالج		44				ii	i		11	i		43		3.
						1.	<u>.</u>					1.1							11			11							1.1		11		1.1		1.1	i		1.1	i. I.			<u>.</u>	1
1	1.1		1.1		1	:	1			1	1	1.1	1		1		1	1	1 1	1	1	1.1	1	1	11	1		1	1.1	1	1.1	1	1 1	1		1 1	1	1.1	1	1	1	1	Т
						1	111					111					11	111	111			111	11						11	1	111	111	11				1	111			111	1	Ŧ
			· • • •		-÷-	÷	÷		- ÷		÷	÷		÷	÷		÷÷.		t-t			÷÷	- ÷		r i		:÷		÷÷	- i-	÷		÷÷	- ÷-		<u>.</u>		1111	ii-		÷	÷	÷
·			· • • • •		į	÷	÷	ii			- de e	44	+-	. .	÷	la de	-4-	-÷	÷			ii		· ·	k-k-		ii	<u>-</u>	4-4		÷+		4.4		÷	į	- de el	44	(į-		-ii	Ļ.,	÷
			. ii			÷.,	į	ii			. d	ii			.i			.i	ii		. i	ii	i.	i	L.J.		ii		de de		11		de de		.ii	i		der d	i			i	ż.
- 1	11		1.1		1		÷ .	11	- 1	- 81	1	1.1	- 1		÷		- 1	1	1.1	- 1	1	11	- 1	÷ .	11	1	11	- ÷ -	1.1		1.1	1	8.8	- ÷ -	11	£ 1.	1	1.1	6.8		1.1	÷.,	÷
						T	1					111			÷		- 1-		1 1			111			111		11		111		1		111				11	1-1	(* † †		111	î.	Ť
						+	1	:†				1-1	†	·-†-			- 1-	- †	11			tt				- 1	††		***		11		***		11	; <u>;</u> -	·		(*** † *			÷	÷
			· • • • •			÷	÷		÷			÷					÷		÷			÷÷÷	÷	·			÷		÷;		÷		÷		÷				ii-		÷	÷	÷
			. ii			÷.,	į	ii				44			÷		-4-	.i	44			44			1.1.	- į	ii		4.4		44		4.4	į		įį.,		4.4	().		4	Ļ.,	÷.
						÷.,	J	11				11			.i				11			11					11		1.1		11		1.1			íl.		11	í. I.		1.1	i	J.
1					1		1		1	1	1	111	1		1		1	1	1	1	1	11	1			1			T		1	1	1 1				1	1		1	1	1	Ţ
	111	111	1.1			Ŷ	111	11		- 71	÷?:	111			7	11	-1-	-1	1-1	- 7	111	tr t	- 11		h fr	-1	11		111		111		212		111	()-	11	111	e e		200	ŶĽ	Ŷ
						÷.,	4	(†			- de e	÷		}-			- 1-		11	fr		<u>t</u> t			224		tt	}-	$\dot{\gamma} = \dot{\gamma}$		11		$\phi = \phi$		11	f}-		44	(+-	· - † - ·	- } i	÷	÷
				·		÷.,	į	·		÷.		ų., į			- <u>-</u>		-4-	-÷	<u> </u>			įį		·			įį		÷.,		<u></u>		÷.,		÷	j., j.,		44	į., į.		÷)	÷	÷
		i				4.	4	i				4	i.		.i	i.		.i	1i			4i			L.L.	. i	i		4.4		4i		4.4			1i		4	i .			÷	į.
						1	1	L.I			1	1.1			3		. 1	.1.	1)		1	11			1.1	1			1.1		11		1.1		. 1	(t		1.1	i)		1.1	ι.	Ĵ
1						1	1						11						111			11			- T						TT							111					7
j-	<u>;</u> ;	r i i	· i · · i	r-f	<u>†</u> -	Ť	j	ii	-ŕ	ŕ-	÷÷	1 d	t	·-†-	÷	rή	֠	- †	tri	÷	<u>-</u>	i i	îr	·	ŕτ	- <u>i</u>	tt	÷-	ΥŔ	j	trt	÷	ΥÝ	j	11	(****	τŗ.	111	i ti	-t-	·***	Υ.	ή
	}{		· { }	ji	· - } -	÷		{ İ	÷	·	- de e	44		}-	-}	be de	- {-	- †	+}	÷	{	{ i		·	}- (-		+}	}-	÷-÷		+i	}	÷÷		+1	j}-	}	44	(İ-	· · • • · ·		÷	÷
			. į į			÷.	į					į., į	$= -\frac{1}{2} \cdot$			ц.,	- į.	.÷	į	÷.	. į	į;			L.J.	4	i;		ф., ķ		44		ş., ş.		÷	j	4.	ų., į	i		4)	ş	ą
						÷.,	j	ii		i		1.1			.i			.i	11		. i	11				. i	11		1.1		11	i	1.1	i		i		.ii	ii.		1.1	i	j,
1	1.1		1		1	1	1		1	1	1	1.1	1		1		1	1	1 1	1	1	111	1	1	ΠT	1		1	1.1	1	111	1	1 1			111	1	1.1	(T	1	100	1	1
							1					111		· • •	7777		- 1-		111			111							11		1111		111			177	111	1.1	67 T		111	7	7
			- t t			÷	÷	i	÷		÷	÷	÷	·	÷		÷÷		t-t	÷		÷÷	÷				:÷		÷÷		÷		÷÷	· · • • · ·	· · · ·	·			ii-	· · • • · ·		÷	÷
			· • • • •		į	÷.,	÷	ii		į.		44	÷-	į .	÷		- ÷-		÷;			įį					÷÷		4.4		÷		÷	į	÷	į		44	(į-		-ii	÷	÷
1						÷.,	J	11				1.1	1.		.l				11			11			L.L		11		1.1		11		1.1		11	íl.		11	(l.			J	J.
- 1	11		1.1		1		÷ .	11	- 8	- 81	1	1.1	- 1		÷		- 1		1.1	- 1	1	11	- 8	÷ .	11	1	11	- ÷ -	1.1		1.1		11	- ÷ -	11	£ 1.	1	1.1	6.8	1	1.1	÷	÷
1						Ť.	1	11				111			1		1	- 1	111		- 1	111			111		11		11	1	111	1	111		11		1	111	(TT)		111	î.	Ĩ
					· • • •	÷	1				÷÷-	1-1	+	··••	÷		- 1-		11	- 7	- 1	<u> </u>			111		·		<u>†</u> -*		<u>†</u> †		÷.,			1				·	<u>†</u>	÷	Ť
			÷			÷	÷		÷			÷			÷		÷÷		÷			÷÷÷	÷				·		÷		÷		÷-+		÷			+			÷	÷	÷
			. ii			÷.,	4	ii				4-4		.	4		- 4-	- ÷	1		- 4	44			1.4.	- i	ii		4.4		44		4.4		44	i	4.	4	ii.		4	Ļ.,	÷
						÷.,	J	11				1.1			3				11			11					11		1.1		11		1.1		1.1	i . I .		1.1	í. I.		1.1	ł	J.
1					1	1	1		1	1	1	111	- T		1		1	1	1	1	1	11	1		ΠT	1		1	T		11	1	11				1	111		1	1	1	Ţ
·}		- 1-	11			Ť	1	11			· ? ·	111	1	··?·	7	- 1	-1-	- 1	11	- 7	- 1	1-1			r r	- 1	11	?-	ΥŶ	- 1	11		ΥŶ		1	()-	77	111	(**†*		111	Ŷ	Ŷ
				· †		÷		{ †			- de e		+-	·-••-		he de		- †	÷}			{···†		·	h-4-		tt		$\dot{\gamma} \rightarrow \dot{\gamma}$		++		$\phi = \phi$		++	f}-		44	(+-	· · † · ·		÷÷	÷
						÷.,	÷				·	44	+-		-÷			- 	ł			łi					÷+		÷		4+		4.4		÷	í		44	(-		- <u>-</u>	÷	4
						4.	į					1.1	i.		.i			.i	11			11				. i			1.1		44					i		44	ii.			į	1
1	- (-)	: :	1.1	: :	- 1	:	1	: :	- 1	- 1	1	: :	- 1	:	1.		- 1		: :	- 1	- 1	: :	- 1	1	: :	1	: :	1	: :	1	1 1	- 1	: :	- 1	: :	11	1	1.1	: :	1	1.1	1	÷
T				1	T	T	T		T	T	1	111	T	1	1		T	1	\square	T	1	1	T	1	Π	1		1	11	1	111	1	111	1		6 T.	1	T		1	111	T	T
†		r i i	· i · · i	r-f	••••	Ť	j	ii	-÷	÷ŕ	÷÷	1 d	t	÷÷.	÷	rή	÷÷	- <u>†</u>	tł	÷	- i	i i	- ÷	<u>-</u>	'nή	- <u>i</u>	tt	÷-	Υŕ	j	trt	÷	ΥÝ		111	ft-	÷†÷	111	i t	~÷:	11	Ť	Ŷ
+·	}(· • • • •			÷	÷	{ i	÷	}-	÷÷		÷	·-}-	-÷	è		-+	+)	÷		{i	··••	·-}	}-÷-		+÷	}-	÷÷		+i	}	÷÷		+1	f		44	((-	· • • • •	- }	÷	÷
			. į į			÷.	į	ii			de la com	i i	į.		÷	i.,	- į.	- į	į)	÷	- i	ii			Ļ.,	- į	ii		ц.,		įį		į., į	į	i	j., j.		<i>i</i> i	i		4.1	į	į,
!						1.	j., .			i.	. i	1).					.i	i.J		. j	11			L.J.	1			1.1		1		1.1			i		ا بدار				i	j,
- 1	- ()		100		1	£	1	11	1	-1	10	1.1	1	1	1.00		1	1	101	T	1	10	1		ΕŦ	1	11	1	1.1	1	11	- (***	111		10	4 F	1	10	(T	1	10	1	Ĵ
						Ť	1			17		111		· • •			11	- 1	111			111			- 1		111		11		111		11		11		1	111			111	1	1
			· • • • •			÷	÷	·	÷	÷	·	+-+	+	·	÷		÷	-÷	÷+	-+		÷÷÷	÷	·	+-		÷+		÷÷		÷}		÷-+	··· ÷··	÷	·		+-+	(-	·-+	- <u>-</u>	÷	÷
			· i i	÷		÷	÷	;;			·	44	÷	;.		h - d-		-+	÷;	·		÷;		;			÷÷	;	÷-÷		+÷		÷-+		÷	;;-	· -¦	44	((-	+		÷	÷
			. į i			÷.,	Į					44					4.	.i	1			įi			1.1		11		4.4		44		į į.		41	í		44	(l.		4.12	į	į,
- [1		Ŧ.	i T		- [-1		11	- [1			1		11	- [1	11	- 1		11		1		11		1 1		1 I	1	11	1 T		1]	61		1.7	1	1
-1	111	- 1 ·	1		77	Ť	111		-1	77	11	111		· · · ·	1	C T	11	1	$T \rightarrow i$	Ť	111	111		· · · · ·	ΠŤ	1	111		ΤŤ	11	TT	111	ΤŤ		11	(* *) * *	11	111	e t		777	T	1
			1.1			Ť	1		- 11	- 11	÷	111	†		÷		11	- 1	1-1	÷	- 1	<u>t</u> +			t t	- 1	:;	- 1-	<u>†</u> **		1		t t		1.1	1-1-	1	111	(mt		17	Ť	1
			÷			÷	÷		÷		·	÷			÷		÷÷	-÷	÷			÷	÷				÷		÷		÷		÷-+		÷	<u>.</u>		4-4	ii-		÷	÷	÷
						4.	į					44		i .	÷			.i	i;			44					ii	i	1.1		44	<u>-</u>	4.4					4	ii.		.i	÷	÷
						Ξ.	1					1.1	!.						11			11			1.1.		11		1.1		11		1.1			ít.		1.1	<u>. 1</u>			÷	Ĵ.
-1	11			1		1	1	1	- [1		1]	- [1	1		1	1	11	1	11	11	- (I ſ		11	1	11	1	11	1	11	1	1	11	1	1]	11		1.7	1	ł
†-		r i i	1	r-f	<u>'</u>	Ť	3111	1	ŕ	<u>r</u> -	÷	777	†	···!·	÷	c é	- †-	- †	111	÷	- <u>1</u>	mi		· · · ·	CΎΓ	-1	11	<u>`</u> [-	ΥÝ	- j	177		ΥÝ			(****	11	277	c t			Υ	ŋ
}·			· • • • •	·+		÷	ł	{ i	÷	ŀ	÷÷÷		+	·-••-			÷÷	- †	†}	÷		{i		·	h-4-		+÷	}-	÷-+		++	}	÷÷		· • • • •	f}-	}	44	(+-	·-••	- <u>-</u>	÷	4
						÷	Ļ			÷.		44					-÷-	-÷	<u> </u>			į;			L		ļļ		4.4		<u>+</u> +		4.4		÷	i		44	į		4-2	Ļ.,	ą
- 1						÷.,	<u>.</u>					1.1			.i			.i	11		. <u>i.</u> .	11			LL		11		1.1		11		11		1.1	i		1.1	<u></u>			<u>i</u>	j
	1		1		1	1	1	1	1	1	1	1	1	1	1		T	1	11	1		111	1	1	T T	1	111		11	1	111	1	1 1	1	1	1	1	1	1	1	111	1	1
1			-ti	r t	÷	÷	1111	÷	ΞŤ.		÷	777	- ÷	· • • •	+	гŤ	-1-	-÷	tri	÷		mi		··•••··	r t		t-t		т÷		tri		t t	· · • · ·		r-+-	-t-	111	r t	~÷-	777	7.7	Ť
	- i - i															<i></i> .			1			A i																				4	
			- i i			÷.	ýr - I	ii				2772					- 3-		1.000			1001			C 7 7 7	- 1	1111		70.00		1111		100.01		1		n nje na	de e d) T.				77
					Ţ,	Ţ.	1				Ţ.	11	11		Ţ.,		1		ļ		1.	1			CI.	11			IJ		1[10				1	1.1			Į	į	Ţ

(iii) Use your graph to determine the loss in mass at a wind speed of 10 m per s. Show on the graph how you obtained your answer.

..... g [2]

(iv) A student criticised the results by saying that the loss in mass does not allow for a fair comparison between leaves.

Suggest a more appropriate calculation and explain why it gives a fairer comparison.

[Total: 21]

BLANK PAGE

Permission to reproduce items where third-party owned material protected by copyright is included has been sought and cleared where possible. Every reasonable effort has been made by the publisher (UCLES) to trace copyright holders, but if any items requiring clearance have unwittingly been included, the publisher will be pleased to make amends at the earliest possible opportunity.

Cambridge International Examinations is part of the Cambridge Assessment Group. Cambridge Assessment is the brand name of University of Cambridge Local Examinations Syndicate (UCLES), which is itself a department of the University of Cambridge.